



mm inch

FEATURES

also available.

available

footprint

Miniature size with universal terminal

• TV-5 type available (Standard type)

Sealed construction for automatic

· Class B and F coil insulation type

EN60335-1 GWT compliant (Tested

1 Form C type \rightarrow TV-5 (N.O. side only)

• High contact capacity: 10 A

1 Form A type \rightarrow TV-5

VDE, TÜV also approved

cleaning (Standard type)

by VDE) type available

Surge voltage 6 kV type also

RoHS Directive compatibility information http://www.nais-e.com/

SPECIFICATIONS

Contact

Contact						
Types		Standard type	Long endurance type			
Arrangem	ent	1 Form A, 1 Form C	1 Form A			
	act resistance, max. e drop 6 V DC 1 A)	100	mΩ			
Contact m	aterial	AgSnC	D₂ type			
Rating (resistive load)	Nominal switching capacity	10 A 250 V AC 10 A 125 V AC 6 A 277 V AC	10 A 250 V AC 10 A 125 V AC 10 A 277 V AC			
	Max. switching power	2,500 VA				
	Max. switching voltage	250 V AC, 100 V DC				
	Max. switching current	10 A (AC), 5 A (DC)				
	Min. switching capacity ^{#1}	100 mA, 5 V DC				
	Mechanical (at 180 cpm)	107				
Expected life (min. ope.)	Electrical at 10 A 125 V AC, 6 A 277 V AC resistive (standard) 10 A 277 V AC resistive (High power)	1×10⁵	2×10⁵			
	10 A 250 V AC resistive (Standard: at 20 cpm) (High power: at 20 cpm, 105°C 221°F)**	5 × 10⁴ (No contact only)	1.2 × 10⁵			

** Holding voltage should be 60% V of nominal voltage

Coil

Nominal operating power 360 mW

#1 This value can change due to the switching frequency, environmental conditions, and desired reliability level, therefore it is recommended to check this with the actual load.

Remarks

^{*1} Detection current: 10mA

*2 Excluding contact bounce time

TYPICAL APPLICATIONS

- 1. Home appliances
- Air conditioner, heater, etc.
- 2. Automotive
- Power-window, car antenna, door-lock, etc.

About Cd-free contacts

We have introduced Cadmium free type products to reduce Environmental Hazardous Substances. (The suffix "F" should be added to the part number)

Please replace parts containing Cadmium with Cadmium-free products and evaluate them with your actual application before use because the life of a relay depends on the contact material and load.

Characteristics

Characteristic	,5				
Max. operating	speed	20 cpm			
Types			Standard Long type endurance typ		
Initial insulation	resistance)	Min. 100 M Ω	(at 500 V DC)	
Initial	Between of	open contacts	750 Vrms for 1 min.		
breakdown voltage*1	Between contacts and coil		1,500 Vrm	s for 1 min.	
Operate time*2 (at nominal volta	age)		Max.	10 ms	
Release time (w (at nominal volta		de)*2	Max. 10 ms Max. 35°C,		
Temperature ris	e (at nomi	nal voltage)	resistive, nor applied Contact carr	minal voltage I to coil. rying current:	
Shock resistance		Functional*3	Standard type Long endurance type Min. 100 MΩ (at 500 V D0 750 Vrms for 1 min. 1,500 Vrms for 1 min. 1,500 Vrms for 1 min. Max. 10 ms Max. 10 ms Max. 35°C, resistive, nominal voltage applied to coil. Contact carrying current 10A, at 70°C 158°F 98 m/s² {10 G}	² {10 G}	
SHOCK TESISLATIC	e	Destructive*4	980 m/s ²	² {100 G}	
Vibration resista			10 to 55 Hz at double		
VIDIATION TESIST	Destructive				
Conditions for o transport and st (Not freezing ar condensing at lo	orage*6	Ambient temp.*7	+85°C -40°F to	+105°C -40°F to	
temperature)		Humidity	5 to 85	% R.H.	
Unit weight			Approx.12 g .423 oz		

*3 Half-wave pulse of sine wave: 11ms; detection time: 10µs

*4 Half-wave pulse of sine wave: 6ms

*5 Detection time: 10µs

*6 Refer to 6. Conditions for operation, transport and storage mentioned in AMBIENT ENVIRONMENT

⁷ When using relays in a high ambient temperature, consider the pick-up voltage rise due to the high temperature (a rise of approx. 0.4% V for each 1°C 33.8°F with 20°C 68°F as a reference) and use a coil impressed voltage that is within the maximum allowable voltage range.

3. Office machines

- PPC, facsimile, etc.
- 4. Vending machines



MINIATURE PC BOARD TYPE POWER RELAY

JS RELAYS

ORDERING INFORMATION

	Ex. JS 1	a F B	— 12V —	F		
Contact arrangement	Protective construction	Coil insulation class	Coil voltage (DC)	Contact material	Flame resistance and tracking resistance	Surge voltage
1: 1 Form C (Standard) 1a: 1 Form A (Standard) 1aP: 1 Form A (Long endurance type)	Nil: Sealed type F: Flux-resistant type	Nil: Class E insulation B: Class B insulation F: Class F insulation	5, 6, 9, 12, 18, 24, 48 V	F: AgSnO₂ type	Nil: — T: EN60335-1 (Conform)	6K: 6kV type

Standard: UL/CSA, VDE, TÜV (Standard type)

UL/CSA, VDE (Long endurance type and EN60335-1 GWT compliant type) UL/CSA (Surge voltage 6kV type)

Notes: 1. Standard packing: Carton: 100 pcs. Case: 500 pcs. 2. When ordering TV rated (TV-5) types, please consult us. 3. Contact arrangement 1aP type is Flux-resistant type only (Class B insulation only).

4. Please inquire about the previous products (Cadmium containing parts).

COIL DATA

Part No.								Nominal				
Standard type		Long endurance type	Nominal	Pick-up voltage,	Drop-out voltage,	Coil resistance,	operating	Nominal operating	Max. allowable			
Sealed type		Flux-resistant type		Flux-resistant type	V DC (at 20°C (a		It V DC (at 2	V DC (min.) (at 20°C 68°F)	Ω (±10%) (at 20°C 68°F)	mA (±10%) (at 20°C	power, mW (at 20°C 68°F)	voltage (at 85°C 185°F)
1 Form A	1 Form C	1 Form A	1 Form C	1 Form A		,		,	68°F)	,	/	
JS1a-5V-F	JS1-5V-F	JS1aF-5V-F	JS1F-5V-F	JS1aPF-B-5V-F	5	3.5	0.5	69.4	72	360	130%V of nominal voltage	
JS1a-6V-F	JS1-6V-F	JS1aF-6V-F	JS1F-6V-F	JS1aPF-B-6V-F	6	4.2	0.6	100	60			
JS1a-9V-F	JS1-9V-F	JS1aF-9V-F	JS1F-9V-F	JS1aPF-B-9V-F	9	6.3	0.9	225	40			
JS1a-12V-F	JS1-12V-F	JS1aF-12V-F	JS1F-12V-F	JS1aPF-B-12V-F	12	8.4	1.2	400	30			
JS1a-18V-F	JS1-18V-F	JS1aF-18V-F	JS1F-18V-F	JS1aPF-B-18V-F	18	12.6	1.8	900	20			
JS1a-24V-F	JS1-24V-F	JS1aF-24V-F	JS1F-24V-F	JS1aPF-B-24V-F	24	16.8	2.4	1,600	15			
JS1a-48V-F	JS1-48V-F	JS1aF-48V-F	JS1F-48V-F	JS1aPF-B-48V-F	48	33.6	4.8	6,400	7.5			
Natao) 1. Class P and E soil insulation tunes available												

Notes) 1. Class B and F coil insulation types available. Ex) JS1aF-<u>B</u>-12V-F JS1aF-<u>F</u>-12V-F

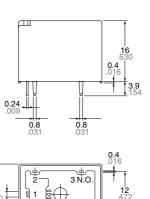
2. EN60335-1 GWT compliant types available. When ordering, please add suffix "T".

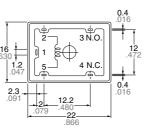
Ex) JS1aF-B-12V-FT

3. Surge voltage 6kV types available. When ordering, please add suffix "6K" (except for Long endurance type and EN60335-1 GWT compliant type). Ex) JS1aF-B-12V-F-6K

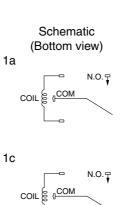
DIMENSIONS







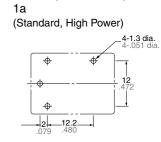
Note: Terminal No. 4 is only for Standard 1 Form C type General tolerance: ±0.3 ±.012

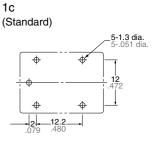


N.C

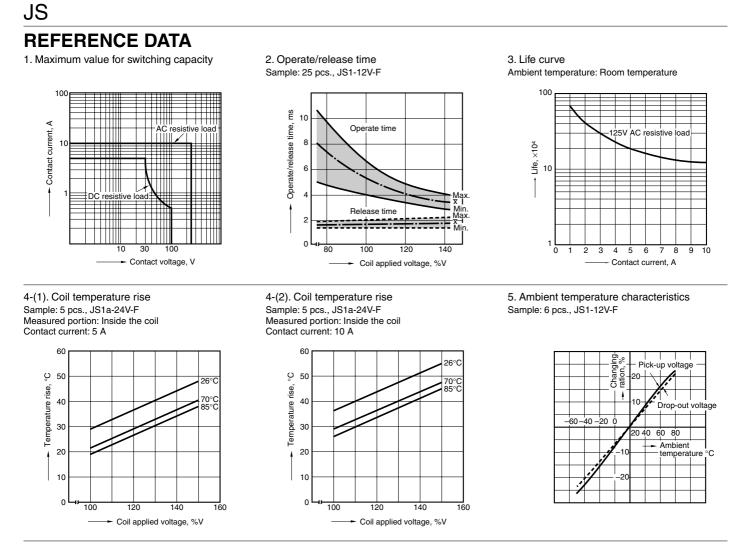
PC board pattern (Bottom view)

mm inch





Tolerance: ±0.1 ±.004



For Cautions for Use, see Relay Technical Information